
Level 1



LISTENING & SPEAKING

Teacher Notes



www.educoot.org

CONTENTS

Teacher Notes

Programme Overview

LISTENING

Assessment Brief 1

- A. Introduction
- B. Listening Skills
- C. Short Listening Exercises
- D. Listening Activities
- E. More Listening Exercises
- F. Listening to Instructions

LISTENING AND SPEAKING

Assessment Brief 2

- A. Speaking Tips
- B. Conversation
- C. Vocabulary
- D. Questions
- E. Opinions
- F. Facts
- G. Feelings
- H. Informal Listening and Speaking
- I. Formal Listening and Speaking
- J. The Present
- K. The Past
- L. The Future

MAPPING OF LEARNING OUTCOMES

Copyright © 2020, Janna Tiearney, Educoot.

All rights reserved.



ASSESSMENT BRIEF 1

Course: Listening and Speaking

Code: M1C03

Assessment: Collection of Work

Title: Listening

Weighting: Collection of Work 100%

Guidelines

You will be expected to:

- 1. Listen to get information.
- 2. Follow instructions.

Assessment criteria

- Exercises and tasks must be complete and correct.
- Answers must be set out in a logical way.
- Follow basic listening skills, e.g. eye contact, showing interest, nodding your head, etc.
- Listen to recordings on a range of topics, e.g. life routines, family, voicemail, pharmacy, travel announcements, weather, phone numbers, song, etc.
- Listen to a range of instructions, e.g. diary entries, medicine label, number bingo, shading in a picture, spelling words, breathing exercise, listening walk, list of ingredients, mapwork, food order, etc.
- Photographic and/or video evidence may be required.

Submiss	ion date:		
I confirm	that this i	is my own orig	jinal work.
Signed:			
Date:			

C. SHORT LISTENING EXERCISES



Listening 1: Rosie

1. Play the recording. Answer the questions

a) Her name is Rosie Red	
b) She lives in Dublin Limerick	
c) She lives in a red white	house with a red roof.
d) Her house number is 5 3	·

Listen again. Check your answers.



Play the recording. Fill in my diary.

bank, party, doctor, lunch, shop



Listen again. Check your answers.



Listening 9: Announcement

9. Listen to the recording.
Tick the correct sentences.
The announcement was made at night.
The flight is at 9 o'clock.

The flight number is 1123.

☐ The flight is going to London.

Passengers must go to Gate 6.

Passengers must go to the gate now.

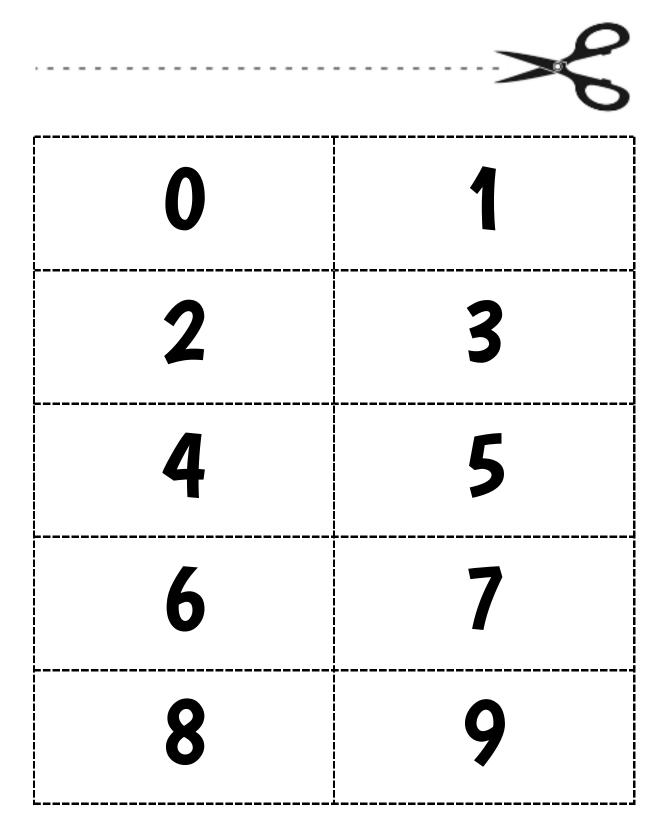


Listen again. Check your answers.

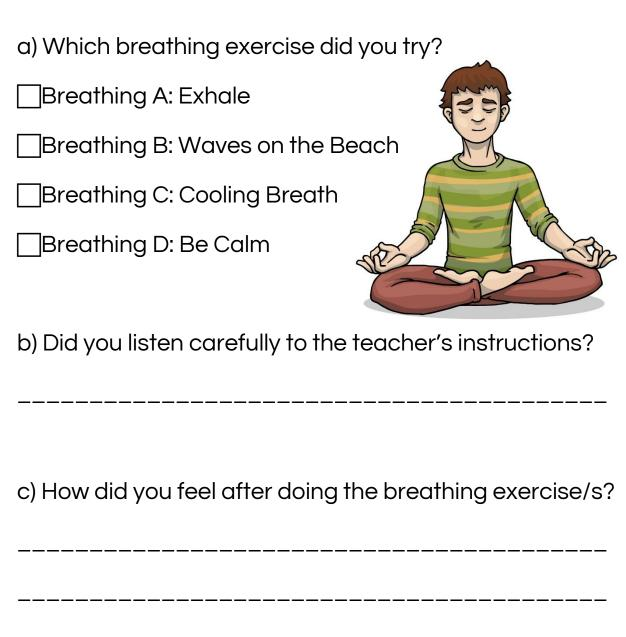
Can you say the announcement?

☐ Yes ☐ No

3. What is the phone number you need to call? Cut out the numbers. Put them in the correct order.



13. Take part in a breathing exercise.



d) What do you think of this breathing exercise?













2. Listen to the recording.



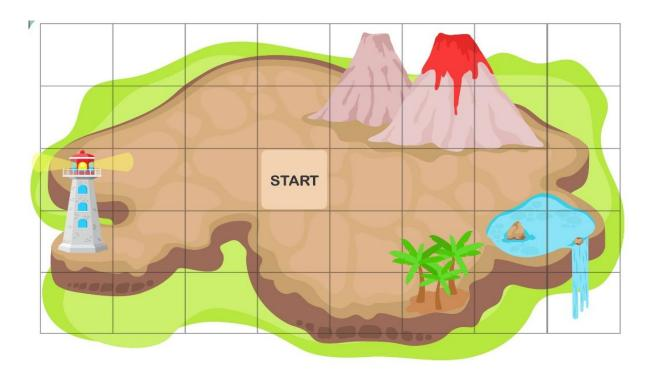


2, 6, speak, 1, www, 4, 3

Welcome to Cinema World. For film information and
times, press, to make a booking press
, to to an operator, press
·
Please note that ticket prices are €00 for
adults and €00 for children under 14.
You can also book your tickets online at
cinemaworld.ie

Listen again. Check your answers.

3. Listen to the instructions. Where do you land?



A.			
lighthouse	trees	volcano	waterfall
B.			
lighthouse	trees	volcano	waterfall
C.			
lighthouse	trees	volcano	waterfall
D.			
☐ lighthouse	trees	volcano	waterfall





5. Listen to the recording. Fill in the answers.

5, Sally, to, an, and, 4, New

This is	airport announcement. This is
the final boarding	call for passengers
	_ and Stephen Grey flying to
	_ York on flight EZ2315. Your flight is
ready	leave. Please go to gate
	_ immediately. The doors of the plane
will close in	minutes. Final boarding
call for passenge	rs Sally Stephen
Grey.	
Listen again. Che	ck your answers.

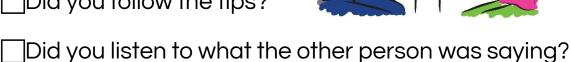
B. CONVERSATION

- 1. Listen to the teacher. The teacher will give you tips about having a conversation.
- 2. Pair work: Have a conversation about things you like

to do on the weekend.

Tick the things you did.





Did you speak honestly?

Were you friendly?

Did you keep the conversation going?

Did you show interest?

Did you show respect?

How good do you think the conversation was?



9. Listen to the recording.



In your group, look at the advert below. Say if Rachel would like this apartment or not. Give reasons.

FOR RENT

- Lovely 2-bedroom apartment
- Unfurnished
- 4th Floor
- €300 per week
- No pets allowed



Would Rachel like this apartment?	
Give one reason.	



6. Listen to the recording. The 2nd time you listen to it,

highlight the question words.

A: What is the weather like?

B: I don't know!

A: Why don't you look outside?

B: OK. It looks rainy.

A: Why do you say that?

B: There are drops of water falling from the sky!

A: When will the rain stop?

B: I don't know!

A: Where do you think it's raining?

B: I don't know! I'm not the weatherman!

A: I must go to town today.

B: Wear a raincoat!



SAMPLE Level 1 Listening and Speaking

10. Answer yes or no to these questions.

- a) Have you ever seen a zebra? _____
- b) Do you like chocolate milkshakes? _____
- c) Were you at the beach yesterday? _____
- d) Did you watch TV last night? _____
- e) Can you see the moon now? _____
- f) Do you know how to swim? _____
- g) Can you play bingo? _____
- h) Have you been on TV? _____
- i) Do most cats like milk? _____
- j) Is your shoe size 7? _____
- k) Do you live in a city? _____
- I) Is your hair brown? _____
- m) Do you have a brother? _____
- n) Do you like cheese sandwiches? _____
- o) Have you been to a shopping centre? _____






4. We show our feelings with our facial expressions and body language.

What is he 'saying'? You can use these words.

Perfect. Stop. Time out. I don't like it.





Listening 31: Phone Message

2. Listen to the recording. Imagine you were taking the message. Write short notes below.

PHONE MESSAGE



Message tor:
Who called?
Message Taker:
Message: Meeting on
(date)
(time)
(place)
Talanhana:

- 4. Add ing to the words. Read the sentences.
- a) I am (read) _____.
- b) I am (look) _____.
- c) I am (cook) _____.
- d) I am (drink) _____.
- e) I am (sing) _____.
- f) I am (try) _____.
- g) I am (help) _____.
- h) I am (work) _____.
- i) I am (go) _____.
- j) I am (learn) _____.
- 5. Underline the 'ing' words.
- a) He is writing his name.
- b) They are running in the park.
- c) She is baking a lemon cake.
- d) The dog is playing with a ball.
- e) He is making tea.



F) MAPPING OF LEARNING OUTCOMES

(LS1) Listen to obtain information, e.g. weather forecast, talking clock, traffic report Pages 7 to 9 (introduction – what we listen to), Pages 10 to 12 (listening skills), Pages 13 to 22 (short listening exercises to get information), Pages 23 to 35 (listening activities), Pages 36 to 39 (more listening exercises, listening walk)

(LS2) Follow clear succinct instruction in familiar contexts Page 24 (following teacher's instructions), Page 25 (following phone numbers), Page 29 (spelling words), Page 31 (spelling colours), Page 32 (the rain game), page 33 (listening to questions and answering), Page 35 (breathing exercises), Pages 37 to 39 (following voice recordings, announcements), Pages 40 to 46 (listening to instructions)

(LS3) Explore ideas and new vocabulary that is relevant and appropriate to a personal situation, orally e.g. planning a holiday or social event Pages 55 to 63 (vocabulary – weather, barber, holidays, travelling, home, renting, at the doctor, bus station)

(LS4) Interact appropriately in a narrow range of formal and informal social situations, e.g. in relation to greeting, leaving, seeking information/assistance from an employer/doctor/family member/friend Pages 49 to 50 (following speaking tips), Pages 51 to 54 (listening to / having conversations), Pages 64 to 73 (questions), Pages 86 to 91 (informal listening and speaking), Pages 93 to 96 (formal listening and speaking)

(LS5) Express opinions, facts and feelings in response to familiar and/or personal situation, e.g. using speech, gesture or signing as appropriate Pages 74 to 76

(opinions), Pages 77 to 80 (facts), Pages 81 to 85 (feelings)

(LS6) Communicate about the past, present and future activities Pages 97 to 101 (communicating about the present), Pages 102 to 106 (communicating about the past), Pages 107 to 109 (communicating about the future)